





MISSION

Our mission is to provide world class water service in a sustainable, adaptive and responsible manner to our customers through reliable, cost effective systems.

GOALS

Assure quality water through reliable and highly efficient systems.

Deliver an outstanding customer service experience.

Anticipate and adapt to changing climatic conditions while demonstrating stewardship of our environment.

Develop innovative and sustainable solutions through research and technology.

Ensure organizational efficiency and manage financial resources to provide maximum customer value.

Strengthen and uphold a culture of service, excellence and accountability.


The Southern Nevada Water Authority (SNWA) is a cooperative, not-for-profit agency formed in 1991 to address Southern Nevada's unique water needs on a regional basis.



MAJOR CONSTRUCTION AND CAPITAL PLAN

TABLE OF CONTENTS

NTRODUCTION	7
CHAPTER 1: SYSTEM EXPANSION	9
CHAPTER 2: WATER RESOURCES AND CONSERVATION	. 13
CHAPTER 3: SYSTEM MAINTENANCE AND UPGRADES	. 15
APPENDICES	. 19





MAJOR CONSTRUCTION AND CAPITAL PLAN INTRODUCTION

The Southern Nevada Water Authority (SNWA) was formed in 1991 by a cooperative agreement among seven water and wastewater agencies. Collectively, the SNWA member agencies serve more than 2.2 million residents in the cities of Boulder City, Henderson, Las Vegas, North Las Vegas and areas of unincorporated Clark County. As their wholesale water provider, the SNWA is responsible for water treatment and delivery, as well as acquiring and managing long-term water resources for Southern Nevada.

SNWA Member Agencies:

- Big Bend Water District
- City of Boulder City
- City of Henderson
- City of Las Vegas
- City of North Las Vegas
- Clark County Water Reclamation District
- Las Vegas Valley Water District

Major Construction and Capital Plan Background

Efforts to manage Southern Nevada's water resources in a cooperative manner began in the middle of the 20th century when local municipalities, the State of Nevada, and the federal government together began exploring options to deliver Colorado River water to the Las Vegas Valley on an extensive scale. These efforts resulted in a plan for staged financing and construction of the Southern Nevada Water Project. Under the direction of the United States Bureau of Reclamation and the Colorado River Commission of Nevada, the first stage of facilities for pumping, treating and conveying up to 200 million gallons per day (mgd) of Colorado River water from

Lake Mead to the Las Vegas Valley and Boulder City was completed in 1971. An expansion of these facilities to a capacity of 400 mgd was accomplished in 1982. These facilities collectively became known as the Southern Nevada Water System (SNWS).

Ongoing growth in Southern Nevada and increasing demands on the SNWS prompted the SNWA to engage community stakeholders in developing a Capital Improvements Plan (CIP) to expand the SNWS to a regional capacity of 900 mgd. When faced with mission-critical decisions, the SNWA often relies on stakeholder advisory committees to consider community impacts and make recommendations. In 1994, the SNWA established an advisory committee that considered how the water system would need to expand to provide the redundancy and capacity the community required. One of their principal recommendations was for the community's regional water system to achieve a capacity of 900 mgd.

By 1996, all the projects initiated by the Colorado River Commission over the previous three years and all the projects identified through the SNWA's stakeholder planning process had been consolidated into a single CIP. These projects included a second water intake in Lake Mead, a new water treatment facility, and a substantial contingent of water pipeline, pumping, and power supply facilities.

As the progress of the CIP began to approach the goal of a total SNWS capacity of 900 mgd, the SNWA recognized a new capital plan was needed that would provide for accomplishment of capital endeavors which were not directly related to the capacity goal. Such endeavors could include acquiring additional water resources, major system repairs and replacements, water quality enhancements, new

facilities needed for increased reliability, and acquiring energy resources. To identify and authorize these endeavors, in 2002, the SNWA created a new capital plan called the Major Construction and Capital Plan (MCCP).

Since 2002, the MCCP has been updated regularly and modified in size and scope to appropriately meet the changing water needs of the community. In 2010, given that the original purpose of the CIP had been achieved and given the MCCP's greater role as the dynamic document that defines the future major capital initiatives of the SNWA, the few remaining projects of the CIP were integrated into the MCCP and the MCCP became the single capital plan combining all authorized capital projects and initiatives into a unified document. It reports on the costs of all completed projects of the SNWA. It defines all authorized projects and initiatives for new facilities, acquisition of assets such as water and energy resources, and all other capital related activities. It also identifies estimated costs and schedules for all approved projects and initiatives.

The projects outlined within the MCCP are funded by SNWA bond proceeds and revenues generated by SNWA water bill charges, connection charges, State Sales Tax, and Southern Nevada Public Land Management Act funds.

INTEGRATED RESOURCE PLANNING ADVISORY **COMMITTEE 2020 PROCESS**

As part of its future planning efforts, the SNWA identified a number of projects that had been deferred, facilities needed to meet new demands and projects that if constructed, would capture valuable Colorado River resources for return-flow credits that would otherwise not be returned to Lake Mead.

To ensure community input into the planning process, the SNWA Board convened an advisory committee to consider the projects and resources needed to continue serving customers into the future. Following a comprehensive education, the committee recommended a package of new infrastructure, water resources, power projects and conservation initiatives to support Southern Nevada.

2020 MCCP

The amended 2020 MCCP represents a major update to the document, including its look and organization. The 2020 MCCP includes a wide variety of projects,

acquisitions, and initiatives addressing various objectives. To facilitate clarity and order, projects, acquisitions and initiatives are organized by chapters corresponding to their general purpose or other distinguishing characteristics, and are organized as follows:

Chapter 1: System Expansion. These projects are considered new water facilities to meet new anticipated demands within the service area or to facilitate water deliveries in areas where water systems have not yet been constructed. It also includes projects to support the SNWA's efforts to increase its renewable energy resources and maximize the sustainable use of Colorado River supplies.

Chapter 2: Water Resources and Conservation.

Water resource projects are assets that require capital funding, but may not involve the construction of SNWA facilities. This chapter also includes the Water Smart Landscapes Program – one of the most important conservation investments the SNWA has made over time.

Chapter 3: System Maintenance and Upgrades.

Projects, acquisitions or initiatives described in this chapter are needed to maintain the existing system or improve system reliability.

The chapters include project descriptions to outline intent and purpose, and the estimated costs to complete each project, which includes – where applicable – administration, design, construction and contingency amounts.

The appendices also include related information, including projected future cash flow and completed projects.

The MCCP is periodically revised in response to future reliability, water quality, system capacity, and water resource needs and in accordance with the SNWS Facilities and Operations Agreement.



MAJOR CONSTRUCTION AND CAPITAL PLAN - CHAPTER 1

SYSTEM EXPANSION

PROJECTS:

- Horizon Lateral
- Garnet Valley Water System
- Garnet Valley Wastewater System
- Large Scale Solar Photovoltaic (PV) Project
- Low Lake Level Pumping Station (L3PS)

Overview

The SNWA continues to assess its existing regional water system needs and proposes projects necessary to meet future demands. Recently completed major projects include the Low Lake Level Pumping Station (2020) and Intake No. 3 (2015); however, those were designed and constructed to respond to drought conditions and not necessarily to meet future demands.

With economic development opportunities in Southern Nevada's horizon, the regional water system requires new, additional facilities to provide the capacity for new demands while maintaining or improving existing service levels for customers.

Projects included within the 2020 amendment include a new water transmission lateral at the southern portion of the community. In the northern area of the valley, wastewater conveyance lines are contemplated to ensure Colorado River water deliveries are efficiently used and returned to Lake Mead for use again.

Other projects include a solar project and final efforts on the Low Lake Level Pumping Station.



SPOTLIGHT ON: The Horizon Lateral

in the southern portion of the Las Vegas Valley are feed transmission lateral does not have redundant facilities to provide back-up water service to the area, highlighting

Horizon Lateral, which will increase the transmission day (MGD). A feasibility study is being prepared for the Horizon Lateral infrastructure and alignment that will

- Approximately 24 miles of pipeline ranging between

Horizon Lateral

The Horizon Lateral represents the largest project proposed within this MCCP amendment in terms of both cost, timeline and magnitude. When completed, the new lateral will offer redundancy for a large portion of SNWA customers and the capacity to meet new demands in the southern portion of the water system. For more details about the Horizon Lateral project, refer to the sidebar on the previous page.

Garnet Valley Water System

The APEX Industrial Park is one of Southern Nevada's largest industrial parks located in Garnet Valley in North Las Vegas. The 16-parcel industrial park includes more than 11,000 acres and is attracting technology- and manufacturing-based businesses.

When completed, the Garnet Valley Water System will support the water needs of the Apex Industrial Park. The Garnet Valley Water System will consist of facilities to support supplying 20 million gallons per day (MGD) at full build-out and includes:

- 18 miles of pipeline, 16 inches to 36 inches in diameter
- 1 reservoir (4 million gallons)
- 3 pumping stations with a capacity of 5 MGD
- 2 forebays
- 2 Rate-of-Flow Control Stations (20 MGD total)

Garnet Valley Wastewater System

Southern Nevada maximizes its water resources by treating and recycling 99 percent of the water used indoors in its service area. Treating wastewater and returning it to Lake Mead extends the availability of our water resources through return-flow credits.

Construction of the Garnet Valley Wastewater System will help ensure the sustainable development of resources and reduce water demand impacts to the Colorado River. The wastewater project will support the agency's efforts to maximize our water resources by developing the infrastructure required to capture indoor wastewater from the Garnet Valley area and transport it to existing treatment facilities in accordance with SNWA's out-of-valley water use policy. The project consists of:

- 5 wastewater lift stations
- 43 miles of wastewater pipeline from 8 inches to 48 inches in diameter
- 8 miles of force main pipe from 14 inches to 30 inches in diameter

Large Scale Solar Photovoltaic (PV) Project

A considerable amount of energy is required to pump water uphill from Lake Mead into the Las Vegas Valley, where SNWA member agencies then distribute it to homes and businesses. SNWA is one of the largest energy users in Southern Nevada, and power is a significant portion of the cost of treating and delivering water.

The Large Scale Solar Photovoltaic (PV) Project ensures a clean, cost-effective renewable energy source for the next 25 years and is essential for meeting the Nevada Renewable Portfolio Standard of 50 percent by 2030. Currently, renewable energy is approximately 21 percent of SNWA's existing power portfolio, and this project will ensure SNWA meets the state-mandated standards by securing 88 megawatts (MW) of solar energy for SNWA and 30 MW for several of its purveyor members.

As part of this project, SNWA will enter into a 25year, fixed-rate Power Purchase Agreement (PPA) with ibV Energy Partners, which will build, operate and maintain the large-scale solar PV facility. The PPA allows SNWA to purchase power below current market cost, saving money when the facility opens in 2023 and throughout the span of the agreement. In addition to the PPA, the project consists of a 10-mile expansion to SNWA's existing power transmission system, a double-circuit 230 kV power line, 230 kV Switchyard and other infrastructure to support energy transmission.

Low Lake Level Pumping Station (L3PS)

The Low Lake Level Pumping Station ensures Southern Nevada maintains access to its primary water supplies in Lake Mead even if water levels decline due to drought.

Development of the pumping station located in the Lake Mead National Recreation Area involves construction of a 26-foot diameter access shaft more than 500 feet deep and the excavation of a 12,500square-foot underground forebay. The forebay connects with 34 vertical shafts—each 500 feet deep and 6 feet in diameter—to accommodate the station's submersible pumping units.

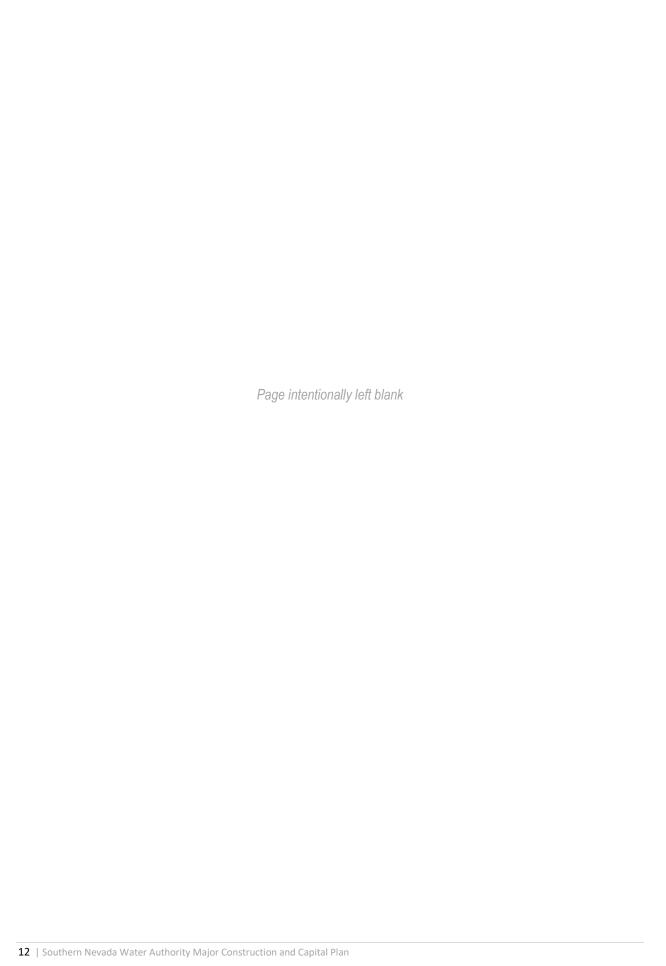
During construction, SNWA closed off an access trail to the lake to secure a large area in which to stage the construction, which began in mid-2015 and was completed in April 2020.

This capital will fund final project close-out activities that include contractor retention fees, restoring 10 miles of Lakeshore Road, re-establishing public access to the trail that has been inaccessible during

construction, removing a construction access road, and restoring the entire staging area to its preconstruction state.

SYSTEM EXPANSION PROJECTS

TITLE (Projected Completion Year)	ESTIMATED COST TO COMPLETE (Estimates in 2019 million dollars)
Horizon Lateral (2032)	\$ 1,596.7
Garnet Valley Water System (2028)	129.8
Garnet Valley Wastewater System (2027)	120.0
Solar PV Project (2022)	20.8
Low Lake Level Pumping Station (2021)	16.4
TOTAL SYSTEM EXPANSION PROJECTS	\$1,883.7





MAJOR CONSTRUCTION AND CAPITAL PLAN - CHAPTER 2

WATER RESOURCES

PROJECTS:

- Future Water Resources
- Water Smart Landscape Rebate
- Water Resource Contingency
- Virgin and Muddy River Water Resource Acquisition
- Minute 323
- Interim Colorado River Supplies Water Banking

Overview

Water resources represent a significant and important asset for SNWA and require capital funding to acquire and maintain. While this chapter provides a brief description of resources funded within this MCCP, the SNWA Water Resource Plan provides a comprehensive overview of all SNWA water resources and how they're managed and utilized to meet demands over a 50-year planning horizon.

The estimated total spend for water resource projects over a 10-year planning horizon is \$1,068.6 million.

Future Water Resources

SNWA is working to further diversify its water resource portfolio and has identified potential resource options, including investments in water recycling and/or desalination projects developed in partnership with other Colorado River Basin states. In these projects, SNWA would fund part of the construction of the facilities, or lease/purchase water produced by the facilities, in exchange for a portion of that partnering state's Colorado River allocation. Projects under consideration include the Metropolitan Water District of Southern California

(MET) Recycled Water Purification Center and the Yuma Desalting Plant in Arizona.

MET, in collaboration with the Los Angeles County sanitation districts, is proposing an advanced water treatment plant to treat wastewater and inject it into groundwater aguifers for future use. The project would create approximately 112,000 acre-feet of water per year. SNWA would partner with MET to help fund a portion of the project in exchange for MET using less of its Colorado River allocation, which SNWA would then utilize and access via Lake Mead.

SNWA also is considering supporting the retrofit of the Yuma Desalting Plant. Built in 1992 to treat agricultural runoff, the plant has operated only three times due to damage caused by a flood and lack of funding. SNWA may have the opportunity to participate in the plant's repair and long-term operation, which could yield up to 30,000 acre-feet of water per year.

Unlike typical construction projects, these water resource acquisitions require negotiations with willing partners. At the time of this plan's development, these were likely options, but neither have finalized opportunities for partnerships. Including these options within the MCCP and establishing a funding threshold approval ensures the SNWA is prepared to take action on valuable water resources when the opportunities arise.

Water Smart Landscape Rebate

The Water Smart Landscape (WSL) rebate offers financial incentives to residential and commercial customers in the SNWA service area who replace water-thirsty grass with water-efficient landscaping. Since the majority of Southern Nevada's water is used outdoors on landscaping, the WSL program targets the largest consumptive use of water as a top priority.

This capital funding is capable of providing rebates for approximately 5 million square feet of nonfunctional turfgrass each year. To sustain results, participants in the program must grant a conservation easement that promises the project will be sustained in perpetuity. This capital funding supports the program funding and the easements associated with the property at which the grass is removed.

Water Resource Contingency

SNWA has successfully partnered with the other Colorado River Basin states and the country of Mexico to flexibly manage Colorado River resources, which have been threatened by drought for two decades. The water resource contingency capital will provide SNWA the funding required to react to changing conditions on the Colorado River and act on developing additional water supplies when opportunities become available.

Virgin and Muddy River Water Resource **Acquisition**

These costs represent the acquisition of water shares in irrigation companies on the Muddy and Virgin rivers.

Minute 323

The United States and Mexico finalized Minute 323 to the 1944 U.S./Mexico Water Treaty in September 2017. Minute 323 helps maintain Lake Mead water levels, delay potential shortages and create additional certainty for all water users, particularly during shortages. This capital funding supports SNWA efforts to invest in conservation and infrastructure projects in Mexico in exchange for Bi-National Intentionally Created Surplus credits.

Interim Colorado River Supplies – Water Banking

This project includes funding for temporary water supplies: Colorado River system conservation projects, interstate water banking, and SNWA activities with Colorado River basin states that alleviate impacts of the ongoing drought, and more specifically, recovery activities associated with banked resources. Colorado River system conservation and drought-related activities develop water resources to bolster Lake Mead water elevation and protect short-term water supplies, water quality, and operation of SNWA intakes.

WATER RESOURCES

TITLE	ESTIMATED COST TO COMPLETE (Estimates in 2019 million dollars)
Future Colorado River Resource Acquisitions	\$ 587.7
Water Smart Landscape Program Rebates	152.3
Water Resource Contingency	188.3
Virgin and Muddy River Resource Acquisitions	98.4
Minute 323	36.4
Interim Colorado River Supplies – Water Banking	5.5
TOTAL WATER RESOURCES COSTS	1,068.6



MAJOR CONSTRUCTION AND CAPITAL PLAN - CHAPTER 3

SYSTEM MAINTENANCE AND UPGRADES

PROJECTS:

- Stage II Reliability Upgrades
- Stage II Multi-site Medium Voltage **Electrical Equipment Upgrades**
- Ozone Equipment Upgrade
- AMSWTF Filter Improvements
- In-Valley Maintenance Shop
- Enterprise Asset Management Software Replacement
- RMWTF Microbiology Research Lab **Expansion**
- Water Quality Testing Equipment
- System-wide Valve Actuator Upgrades
- SCADA System Replacement
- Joint SCADA Site

Overview

Maintaining a world class water system requires ongoing repair, upgrade and investment. The projects outlined within this chapter represent those efforts to support existing infrastructure in a way that significantly upgrades the facilities:

Stage II Reliability Upgrades

These improvement projects are associated primarily with SNWA water conveyance infrastructure along the Pittman Lateral which serves the central Las Vegas Valley. The upgrades will improve reliability for customers in older, more established areas of Southern Nevada.

The Stage II Reliability Upgrades consist of modifications to the Hacienda Pumping Station,

rehabilitation of portions of the Pittman Lateral, and localized improvements that would enhance the reliability of delivery along this central corridor, including upgrades to the Gowan, Simmons, Lamb and Sloan pumping stations.

The Hacienda Pumping Station has a conveyance capacity of 180 million gallons per day (MGD) and serves a critical, central area of the Las Vegas Valley. To ensure future reliability, protect against facility aging, provide redundancy in the water delivery system and prevent water loss, additional capital investments are necessary.

This project also includes construction of a new 80 MGD pumping station at the Las Vegas Valley Water District's (LVVWD) Campbell Reservoir site and approximately 1.75 miles of 66-inch diameter discharge pipeline from the new pumping station to the existing Hacienda Pumping Station discharge pipeline. This will facilitate rehabilitation work at the Hacienda Pumping Station.

Additional upgrades to facilities at Sloan, Lamb, Gowan and Simmons pumping stations will be needed to support this project. These upgrades will provide additional back-feed capacity of up to 50 MGD. This capital project includes:

- 1.75 miles of 66-inch diameter pipeline from Campbell to Hacienda Pumping Station
- 4 new pumps to existing pump barrels at Sloan Pumping Station with electrical upgrades
- 4 new pumps to existing pump barrels at Lamb Pumping Station with electrical upgrades
- 30-inch pipeline and two 16-inch pressure reducing vales with electrical upgrades at Gowan Pumping Station
- 60-inch pipeline and 60-inch bypass valve at Simmons Pumping Station

Stage II: Multi-site Medium Voltage Electrical Equipment Upgrades

Pumping station switchgear that incorporates fuse clip technology has experienced failures, creating water delivery challenges and potential safety concerns for staff. The switchgear — used to control, protect and isolate large pumps — will be replaced at five pumping station sites.

Ozone Equipment Upgrade

In 2002 and 2003, the SNWA implemented Ozone as a primary disinfectant at the Alfred Merritt Smith Water Treatment Facility (AMSWTF) and at the River Mountains Water Treatment Facility (RMWTF).

The systems have been operating continuously for the past 17 years. As the systems age, the potential for equipment failure increases and replacement parts become difficult to acquire. In order to maintain water quality levels, SNWA will fund an analysis of the existing system and, based on the analysis, upgrade or replace the ozone equipment at both treatment plants.

AMSWTF Filter Improvements

The water treatment filters at the AMSWTF have provided reliable service to SNWA's water treatment process since the facility first opened in the 1970s. Due to age and increasing turbidity in the raw water supply due to a drop in Lake Mead's water levels, these filters and related media used to remove sediment and impurities from the water need to be upgraded and deepened. This project consists of demolishing the old filter blocks, raising the height of filter center channel walls, installing new filter blocks, and replacing 135 valves in 15 filters.

In-Valley Maintenance Shop

This project included the design and construction of a maintenance building to support SNWA's water system maintenance activities, including staff, materials and related equipment. The In-Valley Maintenance Shop will provide a centralized location for SNWA to store and use specialized tools and conduct water system repair and maintenance projects. The new facility will improve work efficiencies and reduce travel time required to transport equipment and materials to various sites and locations around the valley.

Enterprise Asset Management Software Replacement

Proactively maintaining, protecting and updating the infrastructure required to meet Southern Nevada's water demands requires a software management system that can track preventative maintenance required at water treatment and transmission facilities and the associated assets such as pipelines, valves, motors, electrical switchgear and pumps. This project consists of replacing outdated, inefficient technology with a software package that allows staff to more effectively manage the agency's many facilities and assets. In addition to maintaining an inventory of these assets and maintenance schedule, the system will also help manage the workflow and costs associated with SNWA's maintenance activities.

RMWTF Microbiology Research Lab Expansion

The SNWA Water Quality Research & Development (R&D) Team conducts cutting-edge water quality research on contaminants of emerging concern and advanced treatment technologies. Since its inception in 2000, the R&D team has helped develop patented technology and has procured \$10 million of external research funds to study emerging water quality issues.

To date, the R&D Team has primarily focused its research on chemical contaminants such as bromate and pharmaceuticals. Emerging water quality issues that include Legionella, antimicrobial resistance and algal toxins create new challenges for the water industry, and the Microbiology Research Laboratory will allow SNWA to establish itself as an R&D leader in microbiology.

This project will facilitate building a 5,500 squarefoot, state-of-the-art microbiology research facility. The new building will be located adjacent to the existing R&D laboratories at the RMWTF and include the facilities and equipment necessary to conduct leading-edge microbiology research using a combination of culture methods, molecular methods and microscopy.

Water Quality Testing Equipment

Annually, SNWA's water quality scientists collect nearly 55,000 water samples and conduct nearly 300,000 analyses of those samples. Testing for more than 160 regulated and unregulated contaminants,

SNWA experts monitor water quality in real time, 24 hours a day, 365 days a year. These intensive testing process allow staff to detect contaminants at concentrations of parts per billion, and as technology improves, efficiently identifying contaminants in even smaller concentrations.

The SNWA Water Quality Compliance Laboratory and the Water Quality Research Laboratory provide the infrastructure necessary to meet federal Safe Drinking Water Act standards and support the agency's efforts to provide a clean, safe water supply. Both laboratories contain specialized, sensitive water quality testing equipment. This capital project will provide the funding necessary to replace that equipment as it becomes outdated or needs to be replaced with newer technology.

System-wide Valve Actuator Upgrades

As the SNWA water system matures, proactively replacing aging infrastructure is essential to the reliable, cost-efficient operation of the water transmission and distribution systems. Several large valves in the SNWA water system are 50 years old or more, reaching the end of the service lifecycle. Maintaining service reliability, SNWA will update the valve actuators and continue its proactive valve maintenance programs.

SCADA System Replacement

SNWA's water system operators use Supervisory Control and Data Acquisition system (SCADA) to monitor and control the water treatment and distribution system to ensure the safe and reliable delivery of water. This project will replace an existing SCADA with a new SCADA system that simplifies system maintenance and implements new features to help operate the water treatment and distribution system more efficiently. The Las Vegas Valley Water District and Big Bend Water District also are implementing the new SCADA system, creating operating synergies between SNWA and the two water purveyors.

Joint SCADA Site

SNWA is evaluating the current SCADA operations to determine the feasibility of consolidating current SCADA control rooms and the operations staff from multiple locations to a single site. This capital would provide for modifying an existing space or constructing a new space for the colocation of SNWA and Las Vegas Valley Water District SCADA teams in one centralized SCADA control site.

SYSTEM MAINTENANCE AND UPGRADE PROJECTS

TITLE (Projected Completion Year)	ESTIMATED COST TO COMPLETE (Estimates in 2019 million dollars)
Stage II Reliability Upgrades (2024)	\$ 61.0
Stage II Multi-site Medium Voltage Electrical Equipment Upgrades (20	024) 10.5
Ozone Equipment Upgrade (2025)	38.5
AMSWTF Filter Improvements (2022)	20.7
In-Valley Maintenance Shop (2024)	20.0
Enterprise Asset Management Software Replacement (2027)	15.5
RMWTF Microbiology Research Lab Expansion (2024)	16.0
Water Quality Testing Equipment (2029)	11.8
System-wide Valve Actuator Upgrades (2023)	6.6
SCADA System Replacement (2023)	5.0
Joint SCADA Site (202 6)	7.7
TOTAL SYSTEM MAINTENANCE & UPGRADES	\$213.3

MCCP TOTAL COSTS

PROJECT TITLE ESTIN	MATED COST TO COMPLETE Estimate in 2019 million dollars
Horizon Lateral	\$ 1,596.7
Garnet Valley Water System	129.8
Garnet Valley Wastewater System	120.0
Solar PV Project	20.8
Low Lake Level Pumping Station	16.4
Water Smart Landscape Program Rebates	152.3
Future Colorado River resource acquisitions	587.7
Water Resource Contingency	188.3
Virgin and Muddy River Resource Acquisitions	98.4
Minute 323	36.4
Interim Colorado River Supplies – Water Banking	5.5
Stage II Reliability Upgrades	61.0
Stage II Multi-site Medium Voltage Electrical Equipment Upgrades	10.5
Ozone Equipment Upgrade	38.5
AMSWTF Filter Improvements	20.7
In-Valley Maintenance Shop	20.0
Enterprise Asset Management Software Replacement	15.5
RMWTF Microbiology Research Lab Expansion	16.0
Water Quality Testing Equipment	11.8
System-wide Valve Actuator Upgrades	6.6
SCADA System Replacement	5.0
Joint SCADA Site	7.7
TOTAL MCCP	\$3,165.6



MAJOR CONSTRUCTION AND CAPITAL PLAN

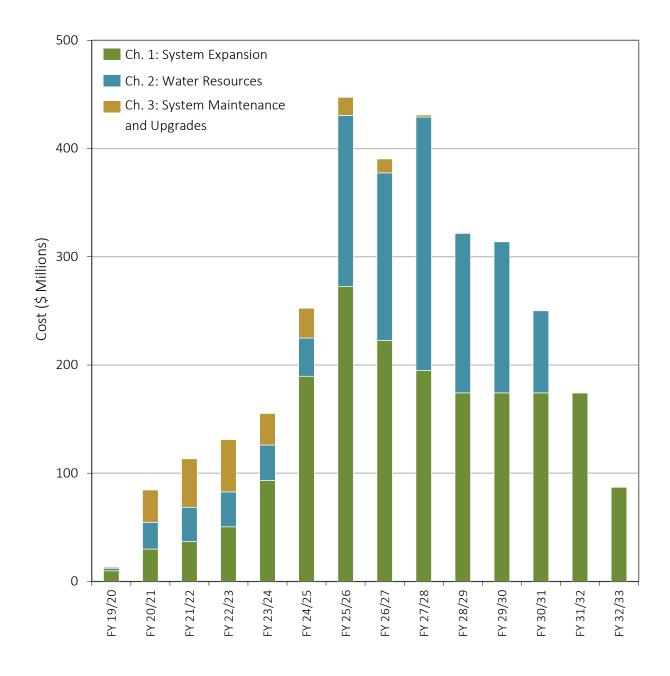
APPENDICES

Appendix A – Cash Flow

Appendix B – Completed Projects

APPENDIX A: Cash Flow

MCCP Projected Cash Flow



APPENDIX B: Completed Projects

Project Number	Project Title	Completion Year	Actual Cost (\$ Millions)
	Planning/Environmental for 1995 CIP Administrative		41.2
	Operational Decision Support System	1997	1.3
B01	Batch Plant at AMSWTF	1997	1.8
C11	Communications	1997	1.3
D01	Scrubber Prepurchase at AMSWTF	1997	0.0
D11	Disinfection Facilities Upgrades at AMSWTF	1997	4.1
F11	Filter Additions at AMSWTF	1997	11.1
H01	Hacienda Pumps Prepurchase	1997	0.0
L11	Low Lift Pump Station	1997	0.0
M11	Gibson Lateral (48" - 2.0 miles)	1997	5.4
P11	Plant Improvements at AMSWTF	1997	9.2
P12	Plant Mass Excavation at AMSWTF	1997	0.6
R11	River Mountains Tank (46 MG)	1997	15.9
R12	River Mountains Tank Mass Excavation	1997	1.9
S11	Simmons Pumping Station (71 mgd)	1997	9.0
T01	Valve Prepurchase	1997	1.0
T11	River Mountains Tunnel (144" - 4.0 miles)	1997	20.5
T12	River Mountains Tunnel Portal Connection	1997	13.7
T13	River Mountains Regulating Tank Mass Excavation	1997	1.4
W11A	West Valley Lateral (60" - 3.3 miles) - Section A	1997	17.4
W11B	West Valley Lateral (60" - 2.9 miles) - Section B	1997	15.4
10010C	Substation Mass Excavation	1997	6.9
08010K	East C-1 Detention Basin	1999	7.7
08010L	Chemical Containment System at AMSWTF	1999	1.8
10010Z	CRC Power Development (Phase I)	1999	46.2
11010A	River Mountains Lateral (72" - 3.8 miles)	1999	9.6
11010B	South Valley Lateral - Major Crossings	1999	6.1
11010C	South Valley Lateral (108" - 9.8 miles)	1999	24.6
11010D	Foothills 2210 Pumping Station (140 mgd)	1999	20.1
11010E	River Mountains 2530 Pumping Station (140 mgd)	1999	24.6
11010G	Horizon Ridge 2375 Reservoir (10 MG), South Valley Lateral Regulating Reservoir (4 MG)	1999	13.5
11010H	South Valley Lateral (90" - 5.0 miles, 54" - 0.2 miles)	1999	14.6
110101	South Valley Lateral - MacDonald Ranch (108" - 1.1 miles)	1999	5.8
11010J	South Valley Lateral Communications	1999	2.9
11010K	South Valley Lateral (84" - 6.8 miles)	1999	20.9
11010L	Burkholder 2210 Regulating Reservoir (25 MG)	1999	14.9
11010M	Rate-of-Flow Control Station	1999	8.0

11010P	Pipe Prepurchase (108")	1999	27.0
11010Q	Pipe Prepurchase - 11010H Phase I (90")	1999	1.8
11010R	So. Valley Lateral Regul Resv Inlet/Outlet Pipeline (90" - 0.6 miles, 54" - 0.2 miles)	1999	2.6
11010S	South Valley Lateral - MacDonald Ranch Extension (108" - 0.4 miles)	1999	2.0
11010T	South Valley Lateral Controls	1999	1.0
11010W	South Valley Lateral - Disinfection (Complete)	1999	0.5
11010X	Black Mountain Rate-of-Flow Control Station (25 MG)	1999	3.0
11010Z	R-8 Lateral (24" - 0.8 miles)	1999	1.0
12010A	SNWS Phase II Mass Excavation	1999	2.4
12010B	SNWS Phase II System "C" (225 mgd) (27 MG)	1999	75.5
08010C	Ozone Addition to Alfred Merritt Smith Water Treatment Facility (Predesign)	2000	0.6
08010D	Site Preparation for Ozone Addition to AMSWTF	2000	4.2
090A	Water Resource (Coyote Spring Valley)	2000	31.6
10010M	Nevada Power Company Connections to Sloan PS and Lamb PS	2000	1.4
13010A	East Valley Lateral - Hollywood/DI to Sloan PS (78" - 2.7 miles)	2000	22.4
13010B	East Valley Lateral - Sloan Pumping Station to Las Vegas Bldg. (78" - 5.7 miles)	2000	22.8
13010C	East Valley Lateral - Las Vegas Blvd. To Lamb PS (78" - 4.5 miles)	2000	22.7
13010D	Sloan 2160 Pumping Station (20 mgd)/Structure (175 mgd)	2000	32.2
13010E	Lamb 2350 Pumping Station (20 mgd)/Structure (175 mgd)	2000	26.4
13010F	Grand Teton 2330 Reservoir (10 MG)	2000	12.5
130101	Disinfection Facilities: Carlton Square/Twin Lakes	2000	3.3
13010J	East Valley Lateral Communications	2000	2.4
13010T	East Valley Lateral Controls	2000	0.5
13010W	East Valley Lateral Disinfection	2000	0.3
10020A	CRC Power Development Project (Phase II)	2001	11.8
10020B	CRC Power Development Project (Phase III)	2001	14.3
07010A	Lake Mead Intake No. 2 (100 mgd)	2002	104.7
07010B	Raw Water Pumping System (108" - 2.0 miles 100 mgd)	2002	143.3
07010C	River Mountain Aqueduct (108" - 3.2 miles)	2002	18.1
07010E	Basic Water Company Pipeline Relocation	2002	0.6
08010A	RMWTF direct Filtration (150 mgd); Ozone at RMWTF (150 mgd); Clearwell Exp. 25 MG/50 MG total)	2002	266.8
08010H	AMSWTF Modulating Weirs	2002	0.4
08010J	Intake System and RMWTF Communications	2002	2.6
08010M	Magic Way RMWTF Entrance Improvements	2002	3.6
08010N	RMWTF Temporary Fluoridation	2002	1.3
10510A	NPC - Leased Fiber Optic systems - Phase I	2002	0.7
13510A	Boulder City Water Delivery Improvements (30" - 7.0 miles, 10 mgd)	2002	24.3
14010A	NVL - Washburn Rd to Decatur 2350 Res. (24" to 72" - 6.0 miles)	2002	12.0
14010B	Carlton Sq. Lateral, Cole Ave to Washburn Rd (42" - 3.9 miles)	2002	10.6
14010C	Gowan 2350 Pumping Station (24 mgd)	2002	8.7
14010D	Decatur 2350 Reservoir (20 MG)	2002	12.7

14010E	Deer Springs Rate-of-Flow Control Station (80 mgd)	2002	4.3
14010G	College Rate-of-Flow Control Station (25 mgd)	2002	3.8
14010J	North Valley Lateral - Communications	2002	2.2
14010T	North Valley Lateral - Controls	2002	0.5
07010D	Low Lift Pumping Station Improvements (Phase I)	2003	3.7
07210B	Low Lift Pumping Station Improvements (Phase II)	2003	3.0
08010B	Prepurchase Oxygen/Ozone Equipment (AMSWTF & RMWTF)	2003	19.5
08010ER	Ozone Addition to AMSWTF (600 mgd)	2003	96.0
08010T	Intake System and RMWTF Controls	2003	4.3
08010W	AMSWTF Ozone Controls	2003	0.6
100D	SNWS Power System Upgrades - Equipment Prepurchase	2003	6.4
100E	SNWS Power System Upgrades - Equipment Installation	2003	16.9
100F	CRC Power System Upgrades	2003	5.0
100G	SNWS Power System Upgrades - Material Prepurchase	2003	1.0
100T	SNWS Power System Upgrades - Remote Terminal Units	2003	0.5
10510B	NPC - Leased Fiber Optic Systems - Phase II	2003	1.7
14010F	Foothills Pumping Station Turbine Project	2003	2.8
17010C	North Valley Lateral - Grand Teton Drive to Beltway (60" - 2.4 miles)	2003	9.8
17010G	North Valley Lateral - Beltway Crossing (60" - 0.4 miles)	2003	3.0
17010H	North Valley Lateral - Decatur 2538/2430 PS to Grand Teton Drive (60" - 2.5 miles)	2003	6.6
360B	Equity Purchase of Electric Power Generation Facilities	2003	55.3
08010V	Ozone Training and Start-up Services	2004	1.0
10010P	NPC Connection to Decatur 2538 PS	2004	0.0
10010Q	CRC River Mountains Pumping Station Expansion Power Supply	2004	1.9
16010A	River Mountains Pumping Station B (175 mgd/315 mgd total), and Clearwell Expansion C (25 MG/75 MG total)	2004	44.0
17010B	North Valley Lateral - Grand Teton 2330 Res. To Valley Drive (72" - 7.0 miles)	2004	22.4
17010D	Sloan 2160 (91 mgd/111 mgd total) and Lamb 2350 (91 mgd/111 mgd total) Pumping Station Expansion	2004	15.1
17010F	Decatur 2538/2430 PS (54 mgd-2538, 27 mgd-2430/Structure 105 mgd)	2004	31.1
17010J	East Valley Lateral and North Valley Lateral Communications Improvements	2004	0.4
17010K	Valley Drive Isolation Valve	2004	0.6
320C	Disinfection By-Products Control Strategy	2004	0.2
320D	AMSWTF Filter Media and Underdrain Improvements Study	2004	0.2
320G	Lake Mead Intake No. 1 Modifications	2004	7.4
320H	Pumping Plant 6 Rechlorination Station	2004	0.0
360A	Equity Purchase of Electric Power Generation Facilities - Silverhawk Project	2004	120.0
08210B	RMWTF Prepurchase Ozone Equipment (150 mgd/300 mgd total)	2005	6.7
13010K	East Valley Lateral Interconnections	2005	6.5
17010A	East Valley Lateral - River Mtns. Res. To Desert Inn Rd. (78" - 8.2 miles)	2005	49.8
19010A	Horizon Ridge 2375 Reservoir Expansion (10 MG/20 MG total)	2005	11.9
	3 1 1 1 1 1 1 1 1 1 1 1 1 1 1 1 1 1 1 1		

		1 1	
340F	Transmission Pipeline Cathodic Protection System Repairs	2005	1.1
360E	Feasibility Study of Intermountain Project Unit 3	2005	0.5
370F	AMSWTF Utility Building Chiller Replacement	2005	0.0
07210C	Intake No. 2 to AMSWTF By-pass Pipeline	2006	17.7
08210A	RMWTF Expansion (150 mgd/300 mgd total)	2006	76.8
370H	Flame Detection Equipment for High Pressure Hydraulic System	2006	0.2
07210A	Raw Water Pumping System Expansion (200 mgd RMWTF + 160 mgd AMSWTF 460 mgd total)	2007	68.0
08010F	AMSWTF Process Improvements	2007	71.4
090S	Virgin and Muddy Rivers Surface Water Development	2007	8.8
15010A	River Mountains 2530 Pumping Station Expansion - Equestrian Addition (7 mgd/14 mgd total)	2007	0.9
17010L	In-Valley Isolation Valves	2007	4.4
300G	RMWTF Operators Video Display Upgrade	2007	0.2
340G	Transmission Pipelines Discharge Modifications Study	2007	0.4
370D	Fiber-Optic Network Improvements	2007	1.3
370G	AMSWTF Computer Room HVAC Replacement	2007	0.0
300B	Radio Communication System Upgrades	2008	0.6
300C	Overhead Crane Upgrades	2008	0.2
3001	AMSWTF Asbestos Removal	2008	0.0
310C	IPS-1 Pump and Motor Replacements	2008	28.7
320A	RMWTF Water Quality Laboratory and Pilot Plant	2008	42.1
320E	AMSWTF Cathodic Corrosion Protection System Repairs and Upgrades	2008	1.5
320L	AMSWTF Electrical Disconnect Switch Replacements	2008	0.2
320M	Spare Filter Backwash Control Valve	2008	0.1
320R	Water Quality Sampling and Testing Equipment	2008	1.0
340K	Reservoir Vent Modifications	2008	0.4
340M	Air Vacuum and Relief Valve Piping Adjustments	2008	0.1
360D	Energy Supplier Conversion	2008	0.1
360F	Rate of Flow Control Energy Recovery	2008	8.1
360G	Intermountain Power Project Unit 3 - Predevelopment	2008	0.6
3601	Hacienda Pumping Station Electrical Substation Upgrades	2008	1.8
360J	AMSWTF & RMWTF Solar Photovoltaic Electric	2008	0.1
370J	SNWA Office Tenant Improvements	2008	42.5
370K	AMSWTF Warehouse Storage System Improvements	2008	0.0
370P	Purchase SNWA Office Space	2008	36.5
07011B	Raw Water Pumping System - Warranty	2009	1.7
07012B	Flowserve Pump Replacement at BPS-1A & BPS2	2009	1.5
19010B	Duck Creek Isolation Valve	2009	4.2
19010C	Magic Rate-of-Flow Controls (15 MGD)	2009	5.9
300D	Roofing Replacements	2009	0.9
300J	Warm Springs Rate-of-Flow Control Station Offsite Improvements	2009	0.0
310D	Emergency Bypass Rate-of-flow Control Station Valve Replacements	2009	2.6
310E	North I-15 Treatment and Transmission Facilities Planning - Phase I	2009	0.9
	1		

320J	Disinfection By-Products Studies	2009	0.3
320K	Surface Water Treatment Pilot Studies	2009	1.9
340H	Pumping Plant No. 7 Upgrades	2009	0.6
3401	South Valley Facilities Expansion - Phase I	2009	13.4
340L	Hemenway Rate-of-Flow Control Improvements	2009	0.5
3400	Pumping Station 6 Forebay Relining	2009	0.1
340P	Charleston Heights Lateral Repair and Valve Installation	2009	1.9
360K	High Concentrating Solar Photovoltaic Demonstration and Research	2009	2.3
360N	Solar Photovoltaic Panels at AMSWTF Filters & Flocculation Basins	2009	0.1
370C	RMWTF Fleet Maintenance & Electrical Maintenance Facility	2009	4.0
370E	AMSWTF Mechanic Maintenance Shop Addition	2009	13.0
370L	SCADA Communications Upgrades	2009	0.4
370N	AMSWTF Standby Generator Replacement	2009	0.3
070F05	Lake Mead Intake No. 2 Connection and Modifications	2010	40.4
320S	Quagga Mussel Evaluation and Control Facilities	2010	0.4
340A	Coyote Spring Valley Well and Moapa Transmission System	2010	52.6
370B	Security System Upgrades	2010	2.0
310F	IPS-2 Test Pump Procurement and Installation	2011	40.3
3700	AMSWTF Utility Building Air Handler Replacement	2011	0.3
370S	Mold Abatement at River Mountains Water Treatment Facility	2011	0.3
320N	AMS Clearwell Slide Gates	2012	0.3
070F02C1	Intake No. 3 Pumping Station	2014	21.9
070F02C2	Intake No. 3 - Connector Tunnel	2014	96.9
320F	AMSWTF Filtration System Valve Repairs	2014	0.1
340R	Transmission Pipelines Cathodic Corrosion Protections System Repairs - Phase 2	2014	7.7
360M	Renewable Energy Project Development	2015	3.4
070F01	Lake Mead Intake No. 3 Shafts and Tunnel	2017	532.3
070F06	Lake Mead Intake No. 3 Chemical Feed System	2017	2.6
320B	Remodel Former AMSWTF Laboratory Spaces	2017	0.7
320P	AMSWTF Chlorine Building I Rehabilitation	2017	0.1
340C	Hitachi Motor Retrofit	2017	9.4
341A	Pumping Station 6 Forebay Relining - Phase 2	2017	1.0
360C	Electric Power Transmission Facilities	2017	0.3
340X	Simmons Rate-of-Flow Control Station Pipeline Repairs and Hacienda ROFC Repair	2018	0.1
070F04	Discharge Pipeline	2018	38.2
13010H	Disinfection Facilities - Horizon/Parkway/Bermuda	2018	0.3
300E	Control System Improvements	2018	30.2
340T	Sloan Pumping Station Foundation Repairs (MEPS 6860	2018	0.2
360H	Pumping Station Electrical Transformer Repairs	2018	2.7
	Completed Projects	TOTAL	3,260.6